OC

INTRO-DUCTION

Hello, I'm Hayley Chung.

Spatial & Experiential Design today is combined experience of interior architecture, graphics, branding, and is designing from inside-out; considering what needs to be designed so when somebody experiences it becomes really meaningful to them.

I am deeply curious about creating experiences that add values to our feelings and revealing connections between people, places, things, ideas and make relationships that engage communities, cultures, and environments.



Hayley (Hyun Seon) Chung

info@hayleychung.com

213 215 7909

info@hayleychung.com table of contents

<u>01</u>

TOC



00	INTRODUCTION	01
01	TOC	02
02	OBLIVION	03
03	CRESCENT	20
04	SAOIRSE	32
05	INK	45

06 ORIGIN

08 ICING

07 WRANGLAND

56

74

85

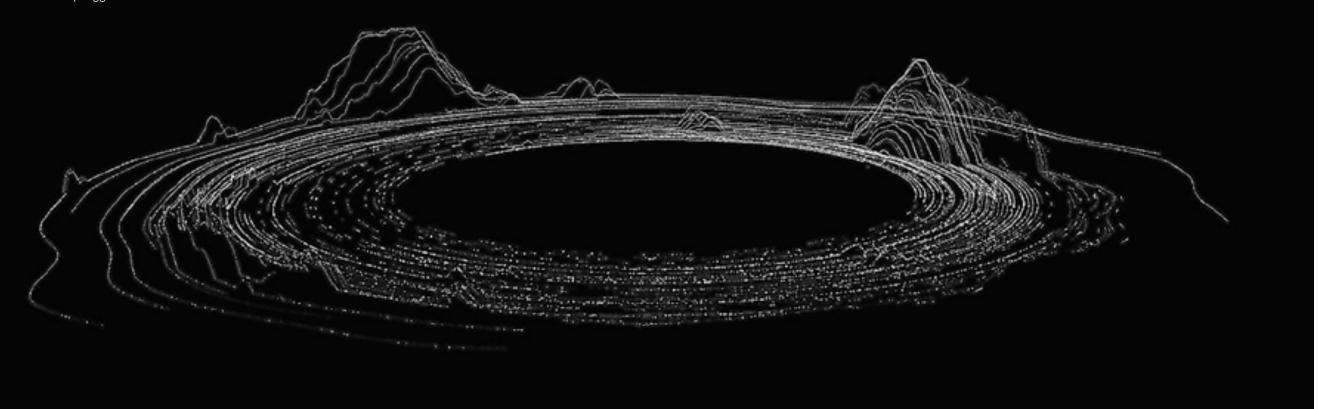
OBLIVION

ASTRONOMICAL OBSERVATORY + EXHIBITION

OBLIVION is where unpredictably afar point encounters very personal things.

Through this project, I wanted to create a place that connects my personal interest and current environmental issues.

I like the fear and excitement of new phenomena and curiosity, endless possibilities of observing the undiscovered world - I can certainly say that my biggest interest is in cosmos.





For billions of years, all life has relied on Earth's predictable rhythm of day and night. It's encoded in the DNA of all plants and animals. Humans have radically disrupted this cycle by lighting up the night. In order to change this, we must be more aware of the anthropogenic effects on the environment.

Light Pollution Effects on Wildlife and Ecosystems

Artificial Lights
Disrupt the World's
Ecosystems

Artificial Lights have Devastating Effects on Many Bird Species Artificial Lights Can Lead Baby Sea turtles to their Demise










Isle of Sark

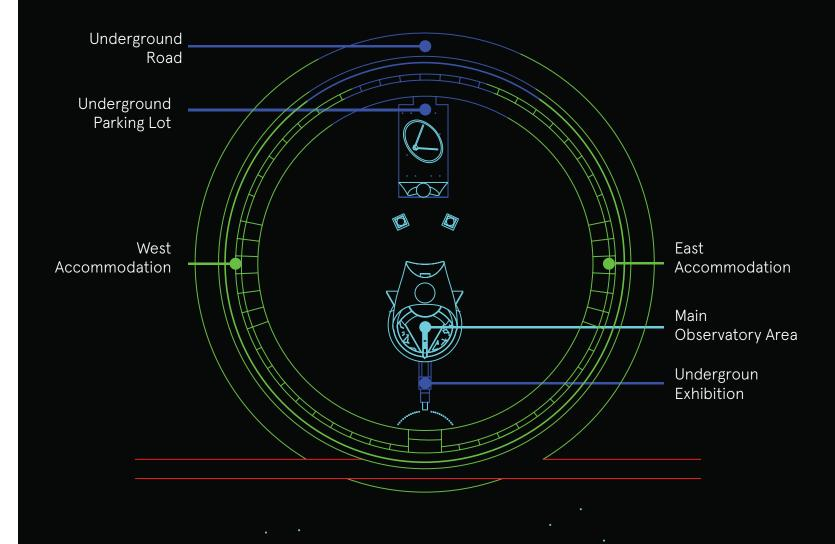
how encounters with nature including the sky may positively impact wellbeing and even lead to transformation?

About Sark Island:


- 5.5 square kilometers
- population of 650
- 40,000 visitors annually
- first "Dark Sky Island"

Sark residents place a high level of value and enjoyment on observing the night sky, alone or with others, and feel that this strengthened family and community connection. And residents see the night sky as part of nature They also share stories about Sark's night sky with each other. "Night sky results in positive and sometimes transformative feelings. The huge mass of stars in the sky makes you feel a lot better and makes you to concentrate on subterranean things."





Site: Joshua Tree




Joshua Tree invites more than 2 million visitors annually including campers and rock climbers, since they have 8 campgrounds with about 500 campsite. Average Annual rainfall is about 0.79 inch and elevation of this location is about 4000ft. This is a good location to have an observatory since it has high elevation, dry area, affords us to see more clear sky without clouds.

Programs

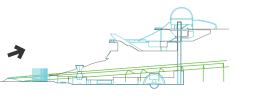
The existence of the exhibition is to give people an awareness about what is happening in our planet Earth. From 11 am to 8 pm guests can experience the exhibition, located from the entrance underground which will led them to the top of the observatory at the very end. If guest arrives after 8pm and if they reserved room for a night, accommodation is located at both side of the ring. At night, guests can go to the top of the observatory through the back parking lot; rear elevator will take guests to the back side of the observatory area. The ring also work as your road to exit.

Circulation

Exhibition: 11am - 8pm Shuttle: 11am - 8pm Observatory: opens all day



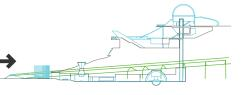
Overall View





Main Entrance

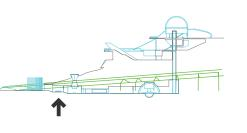
There are 12 columns on each side of the entrance which represents our planet's circadian rhythm, and also very basic shape of sundial. The material is cool tone marble that gives contrast with warm tone desert area. Enter the exhibition area with the door in between those columns.





Entrance to the Exhibition

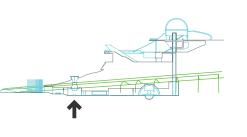
When you step down to the space there will be a lobby where you can get tickets and a guide for this place. This could be also a waiting area since this exhibition needs a gap in between groups of people. When you're ready, you will take another step down to the next moment.





Awaking the Sensory Mode

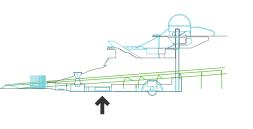
This part is only operating during the daytime, the sunlight will come inside from the outside and illuminate the inside. Four of fog machines on the top of the ceiling will make this area very misty and it will maximize and awake your sensory mode.





Movement, Sound, Light, and Vision

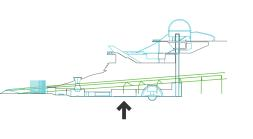
After those, you'll see is a framed stones on each side of wall. Those rocks are natural rocks that shows ecological site of Joshua tree. This area will be very dark and you will be able to hear the sound of nature before you go in between those walls (ex. night owls, birds, nocturnal animals) from the speakers inside on the stone skin among with real stones.





The Natural Navigator: Stars

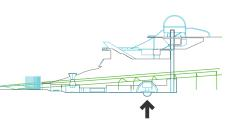
Finding your direction when you dropped in the middle of the ocean. Ancient people used to find their directions with stars above the sky when they were sailing. Stars will be projected to the ceiling on the top.





Transition of our planet Earth

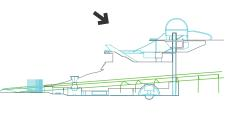
In an upside down spherical dome, there will be a hologram of how Earth has been changed from the past, like it will show our earth from 200 yrs ago, 100 yrs ago, present, and future earth. Also it will have 5 different facts and numbers of our earth; which is about light pollution, our ecosystem, and rising sea level, and diminishing of species.





Aerial View Front

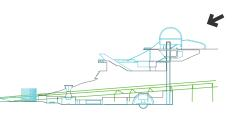
When you get off the elevator you see the great view of Joshua Tree, and there is a planetarium where you can watch a cosmic shows in the dome shaped theater. There is cafeteria down below, and the very bottom is an atrium area, including seats arranged in star chart layout. Hanging rooms are for laboratory for researchers, and if anyone turn in a form to use a telescope for a long time, that can held in that room.







Aerial View Back


You can also walk to the backyard-like area where they have two professional telescopes and radio telescope. People can see how astronomer works and talk to the, and if you fill a proposal sheet, you can group with students who's major in astronomy and able to observe astronomical observation for short term.





oblivion observatory physical model









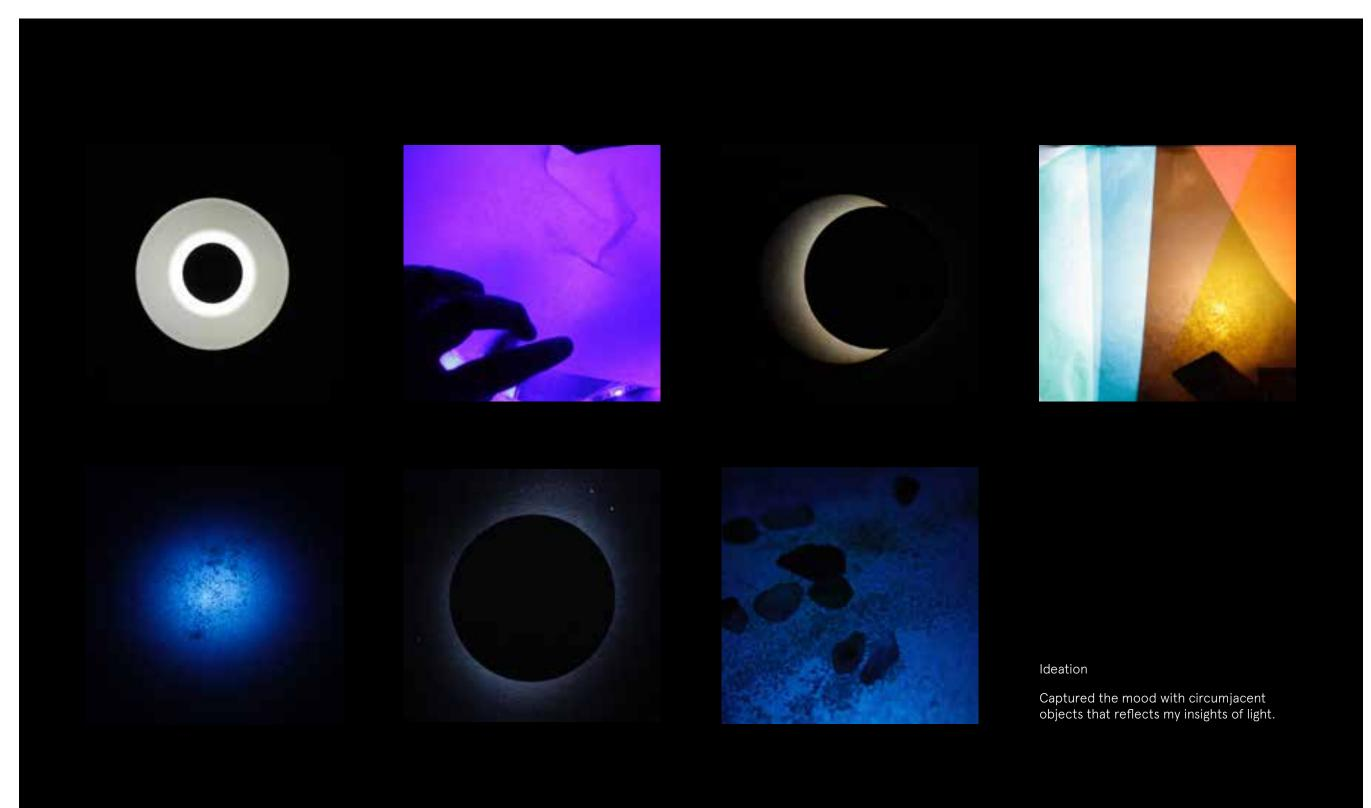
crescent inspiration




crescent inspiration




crescent ideation






crescent

ideation





crescent ideation




crescent design process












Design Process


Variations of different layouts of aluminum U channels

Material: Aluminum U Channel, LED Light Method: Weld and Powder Coat crescent making process






crescent final model



crescent final model



rescent lighting project



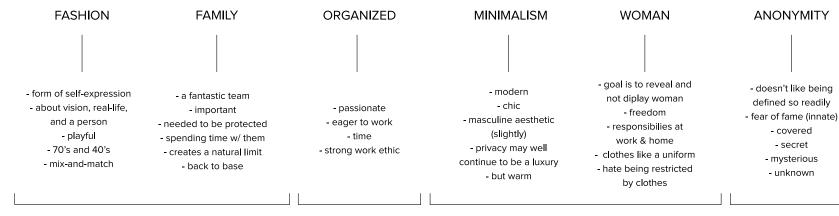


Client Research



PHOEBE PHILO

KEYWORDS TO DESIGN LANGUAGE



CIRCULATION

OF YACHT

EXTERIOR DESIGN INTERIOR DESIGN



STORY OF YACHT

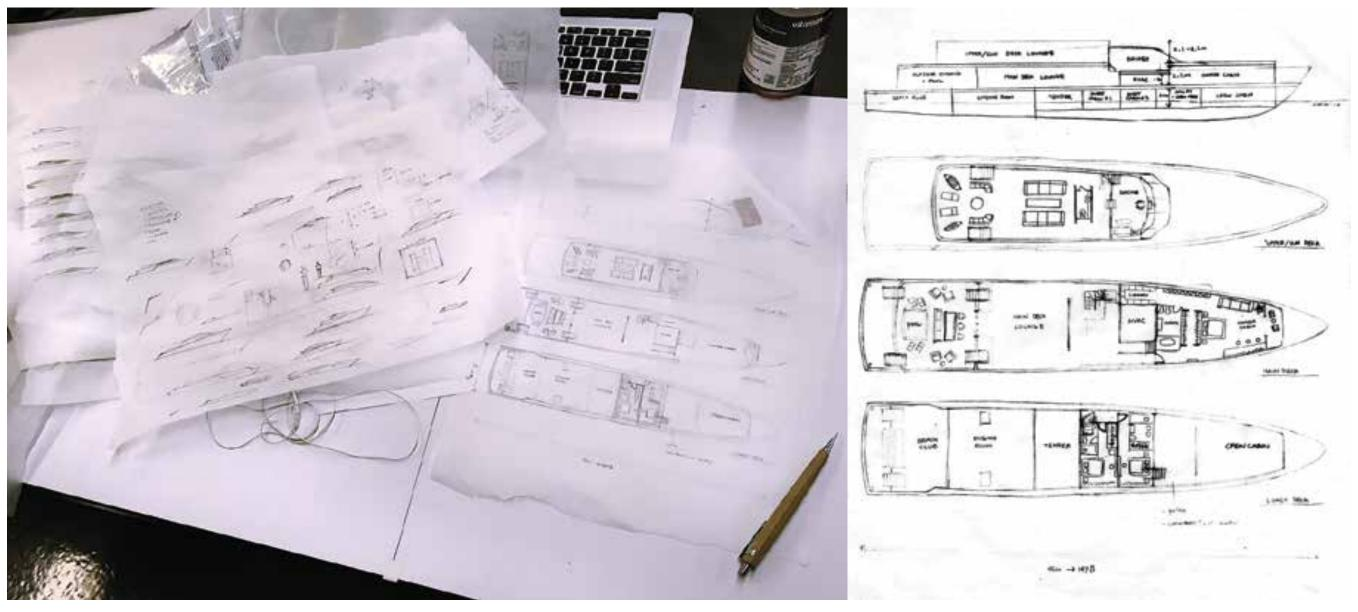


Philo's Design

As she reach the forties, she reduced girly emotion in her design, and replaced the lovely rounded silhouettes to sleek tailoring, so she's not looking for some kind of trend – she's more like neat, tidy, pleasantly plain, and fully under controlled of colors and silhouettes. Creating lines that are fresh, unconventional, totally modern, elegantly sexy, visually surprising, and perfectly classic in an understated way is that I would like to proceed.

saoirse superyacht design process

Design Process




Conceptual Model

conceptual model (left), conceptual model lights turned on (right)

Color Palettes

Materiality



This conceptual model expresses her personality both as a person and a designer. Opaque paper gives certain amount of anonymity of this model and it cannot be defined so readily. However when the light is on, it shows the inner beauty and true meaning of itself.



SANDWICH PANELS

These rigid and lightweight sandwich panels are made with patented aluminum S- Flute panels as a core. The core is made of a waved panel with also a curved wave or the 'S' on the surface, giving the panels extra rigidity and compression. Thicknesses are from 3 to 12 mm. The laminated top can be made of various materials like aluminium, but also wood or bamboo. The panels can also be curved.



SMARTHEAT

SmartHeat is the name of the thermal modi cation process developed by Lignius. This innovative process is characterized by the following process components: reduction of oxygen by the maintenance of a vacuum, ef cient and homogeneous heat transfer by contact heat, as well as pressing the wood so that the heat transfer is ef cient and the wood does not deform.



ALUMINIUM CLADDING

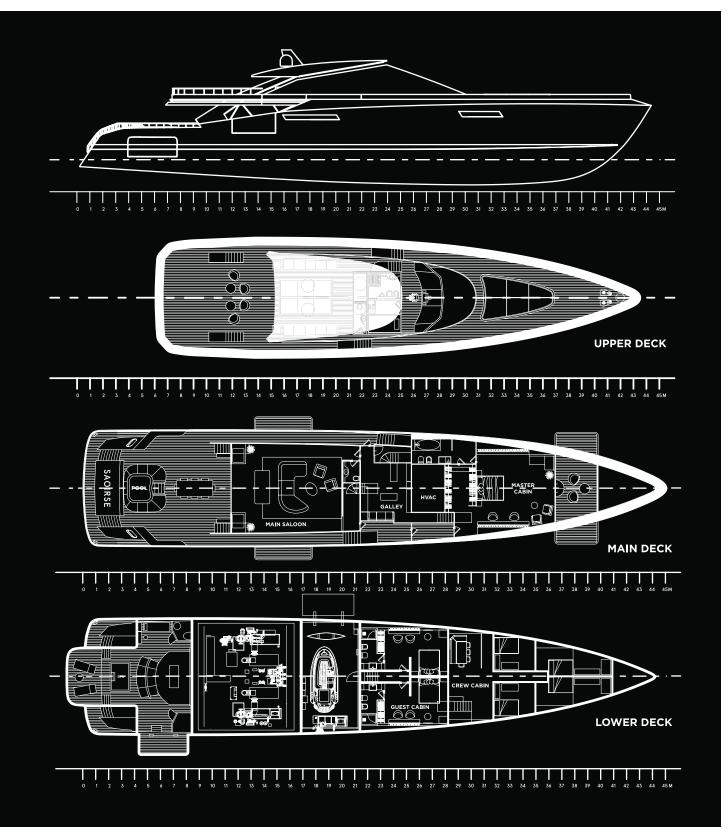
This anodized aluminum weatherboard is designed to simulate traditional shiplap whilst exploiting the superior performance of lightweight aluminium extrusions and, since it is anodized, does not look like wood or composite. This material's robust plank allows the installer to 'solo- x' without making unsightly kinks and dents. The aluminum cladding boards are available in all standard RAL colours powder coated and anodized.



CREALLOY (METAL)

An ideal material for façades, wall and oor coverings, Crealloy is the outer shell which forms after the cooling and solidi cation of cast aluminium blocks. The skin shows the ow and marks of molten aluminium, which quickly solidi es upon leaving its mold. The resulting surface thus tells the story of the coagulation.

General Arrangement










saoirse superyacht

Beach Club

Beach club is located on lower deck, has two openings which gives a huge outdoor and indoor area. This place can also turn into a water cinema if they want to.

Beach Club

Beach club is located on lower deck, has two openings which gives a huge outdoor and indoor area. This place can also turn into a water cinema if they want to. saoirse superyacht main lounge render



Main Lounge

Main saloon is slightly divided into two areas - public and intimate zone. There is another 'emergency' dinning area in case it's too windy to eat outside. For the space usage, the sofa in the middle has two sided sittings. All guest spaces are centrally located aft. For large gatherings and parties, guests may easily circulate between decks without disturbing the owner's private quarters.

Main Lounge

Main saloon is slightly divided into two areas - public and intimate zone. There is another 'emergency' dinning area in case it's too windy to eat outside. For the space usage, the sofa in the middle has two sided sittings. All guest spaces are centrally located aft. For large gatherings and parties, guests may easily circulate between decks without disturbing the owner's private quarters.



Master Cabin

Master Cabin is located on forward, where you need to go through the main salon and few doors. it is very concealed area, but there are bulwarks in a separated area in master cabin where you can enjoy the ocean breeze without going to the public area.





ink restaurant chef research

Chef: Michael Voltaggio





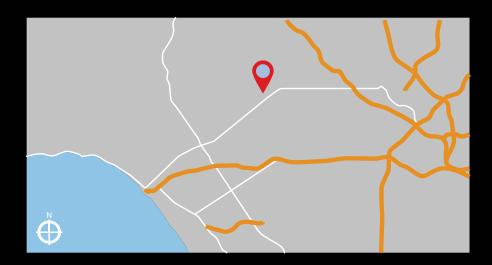


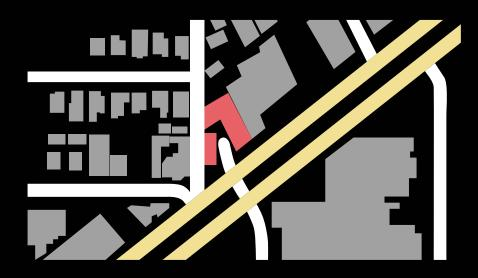


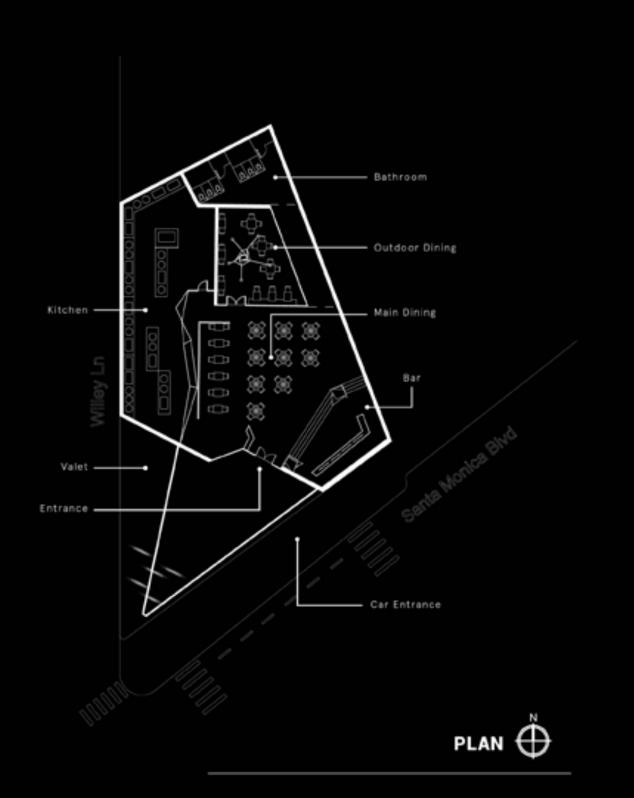
Michael Voltaggio is an american chef cooking modern american cuisine. In 2011 he opened his first restaurant, "ink.", serving contemporary Los Angeles food. A lot of people love his variety of Asian and Western ingredients that are well-combined with his flawless techniques. His creative ideas are inspired by the diverse of cultures that comprise today's Los Angeles.

Voltaggio expresses his adventurous character within fusion american cuisine to accentuate unknown experience. His palette is exceptionally light, airy, and is the state of art for modern L.A. He integrates all the familiar flavors into unusal combinations, forms and plating, which is consolidated within the space and makes his food outstanding.

Guests who arrive by car from the west, and applying the original site characteristic was a guidance to create the enterance pathway experience.







Form Language Process

Making stable forms with strong straight lines that represent Voltaggio's decisiveness was the begining of the form language.



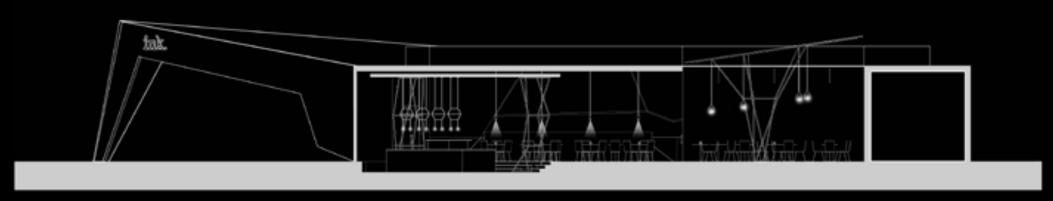




Form Language Process

Form Language Process

Form Language Process



Form Language Process

Entrance / Main Dining Room

The entrance has the feeling of being continuous from the exterior but with the sense of gentle carefulness. There is a small desk on the left side when you enter the restaurant, where you are greeted and guided to the dining area. Wire framed structures in the bar contrast with the lights shining through the kitchen facade. The contrast of dark and light expresses Voltaggio's well-mixed fusion dishes that have completely opposite ingredients.

Bar


render

To the right side of the restaurant is the bar area. Wire-framed structures slightly divide the bar area and the main dining area, and different layers of ceiling also help to divide the space.



Star-Lit Hallway


The materials of the ceiling on the way to restrooms is called 'powerglass': double-sided emitted lighting on completely transparent conductors within laminated glass, using a wireless power supply. People will feel like they are under the starry night which simulates the explosion of the universe.



At the End of the Night...

Voltaggio's challenging spirit has been expressed to the adventurous guests who like to try new things through his dishes. This memorable design creates a striking destination and a great reason to return.


ink restaurant physical model





physical model





FIXTURES - Existing



Aava
Designed by Antti Kotilainen
Aava transforms an essertial and
efficient form to be evocative
fricough the texture and warmth of
wood. Soft curves yield a
confermonery silhouette that is
both striking yet semilities, an
adaptive form that can speak or
assimilate to any environment.



Designed by Valerio Cometti, V12DESIGN The definition of the forms of the "Tube" collection comes from the

"Tube" collection comes from the knowledge and study of the different lighting needs in the domestic and contract requirements that have become an incentive and guide for the forms definition of the project.



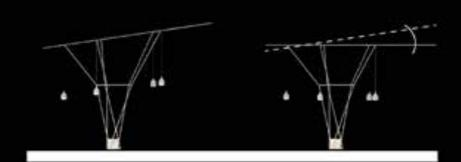
WIREFLOW 0320 Designed by Arik Levy

Wireflow is a sculptural luminaire that reinterpets and puts a completely new twist on the traditional pendant light, its elegant structure allows combinations of the enhanced black electrical wires and lacquered metal roots to create large-scale, visually dynamic pendants.

FIXTURES - Created



The wire-framed structures that apprear to support the bar ceiling can also be used as bottle shelves or lighting fixture supports.



Opened (left) and closed (right)

The outdoor ceiling has an arm system with adjustable pipes. The structures are formed using the shapes of the site plan. The structure includes a fireplace at its bottom.

MATERIALS




Concrete

Since the beginning of the Modernist era a century ago, concrete has been appreciated by architects for its strength, versatility and sculptural potential.



Copper

Copper's most famous trait is its display from a bright metallic colour to iridescent brown to near black and finally to a greenish verdigris patina. It has sense of rich color.



Powerglass Designed by glas platz GmbH & Co. KG

The development of powerglass® allows for the first time to integrate chip LEDs, with light radiating on both sides, into laminated glass on completely transparent circuit path structures, and provide electrical power supply without visible wires.

origin inspiration


















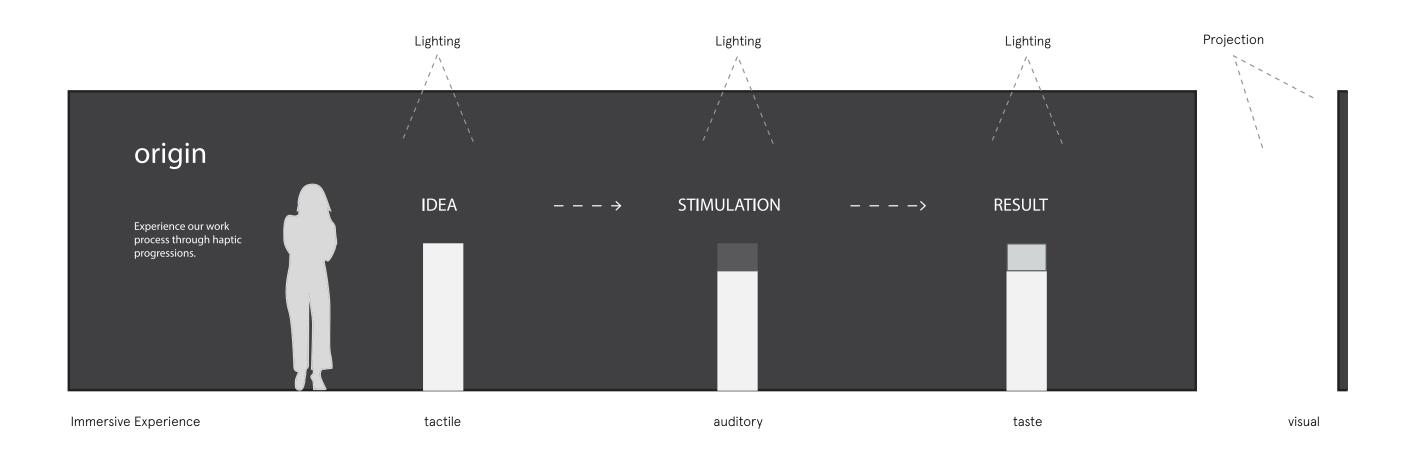
origin entrance design

spotlight each pedastool

subtle surface change glossy black vinyl



tactile auditory taste visual



origin entrance design



Tactile

Interactive experience. This is where our idea begins.



Auditory

Sound effect of each person's inspirational activity. This is how we get inspirations from.



Taste

This is our work results. They are sweet and sometimes bitter, like bitter sweet chocolate. These chocolate will represent each of us in 3D form.



Visual

Visual projection of individual person's inspirational activities This will be played in slow motion & close up imagery. The imagery is also connected with the auditory experience.

Idea

Stimulation

Results

Stimulation

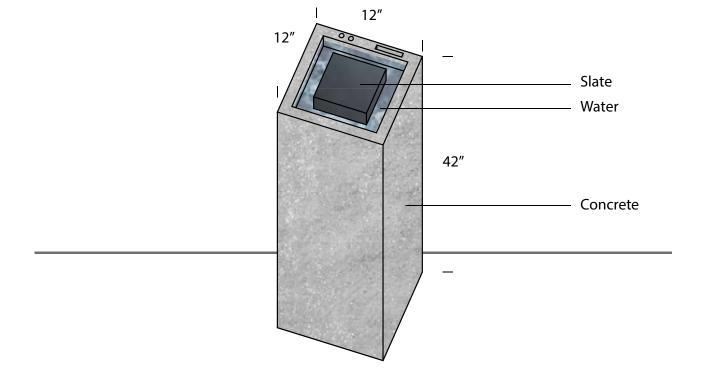
origin entrance design

IDEA



Tactile

Interactive experience. This is where our idea begins.



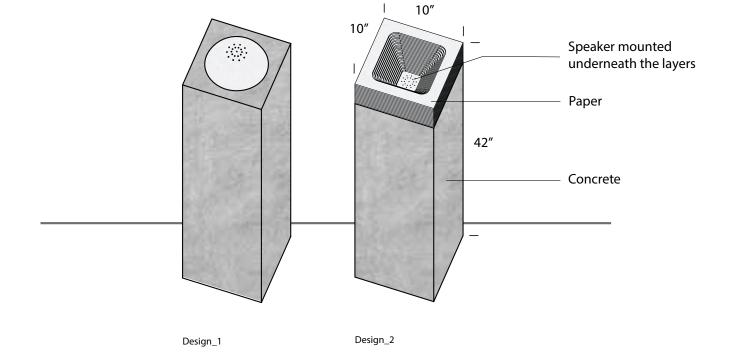
gin entrance design

STIMULATION



Auditory

Sound effect of each person's inspirational activity. This is how we get inspirations from.



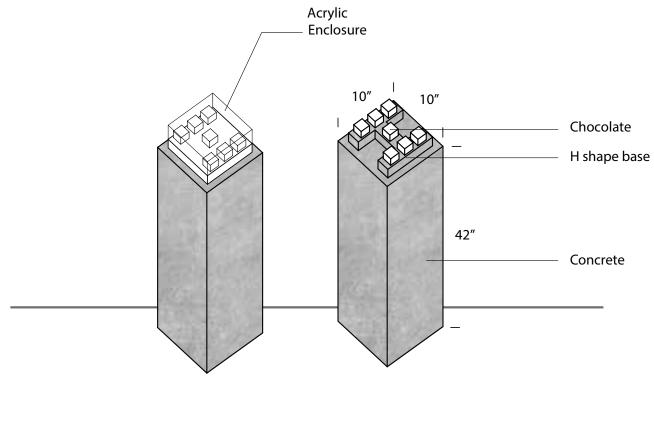
origin entrance design

RESULT



Taste

This is our work results. They are sweet and sometimes bitter, like bitter sweet chocolate. These chocolate will represent each of us in 3D form.



Design_1

Design_2

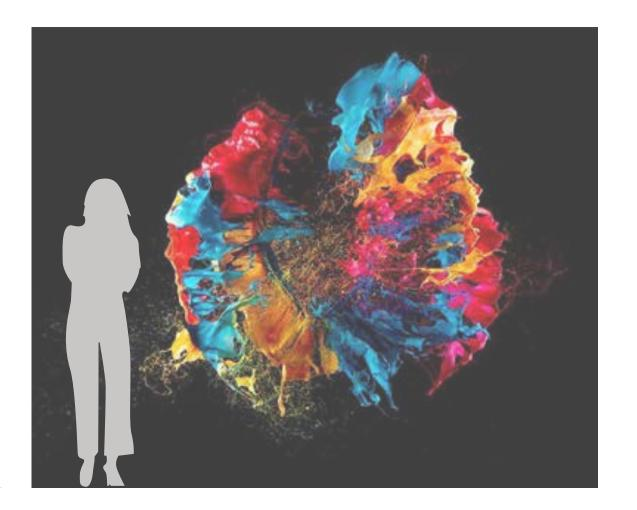
rigin entrance desig

STIMULATION VISUALS

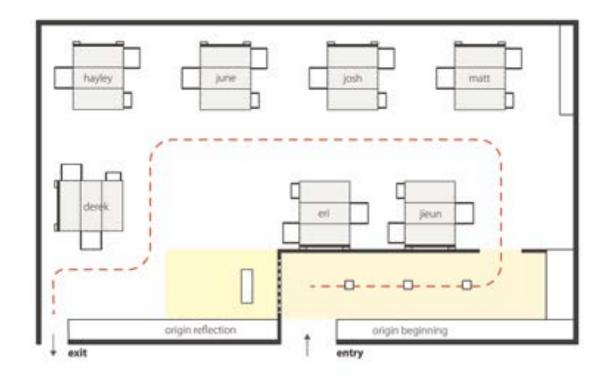
The final imagery before the guest embark onto our individual work will be a reel of abstract imagery that we've curated to best exemplify our stimulation space or activity that is a fail safe for inspiration.

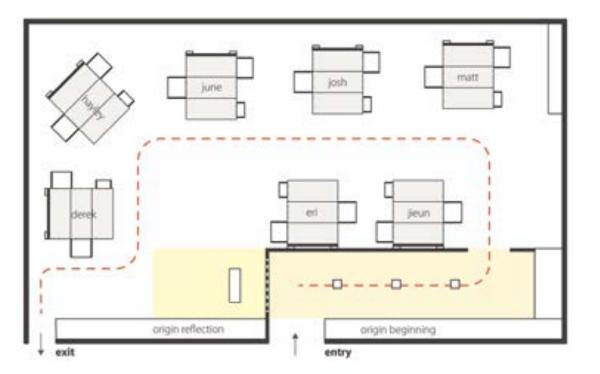
The video will be linked up with audio coming out of the middle pedastool where guests can connect the pieces and admire the visuals in front of them.

An example of such imagery might be cooking, therefore slow motion cooking video linked up with chopping and cutting of food.

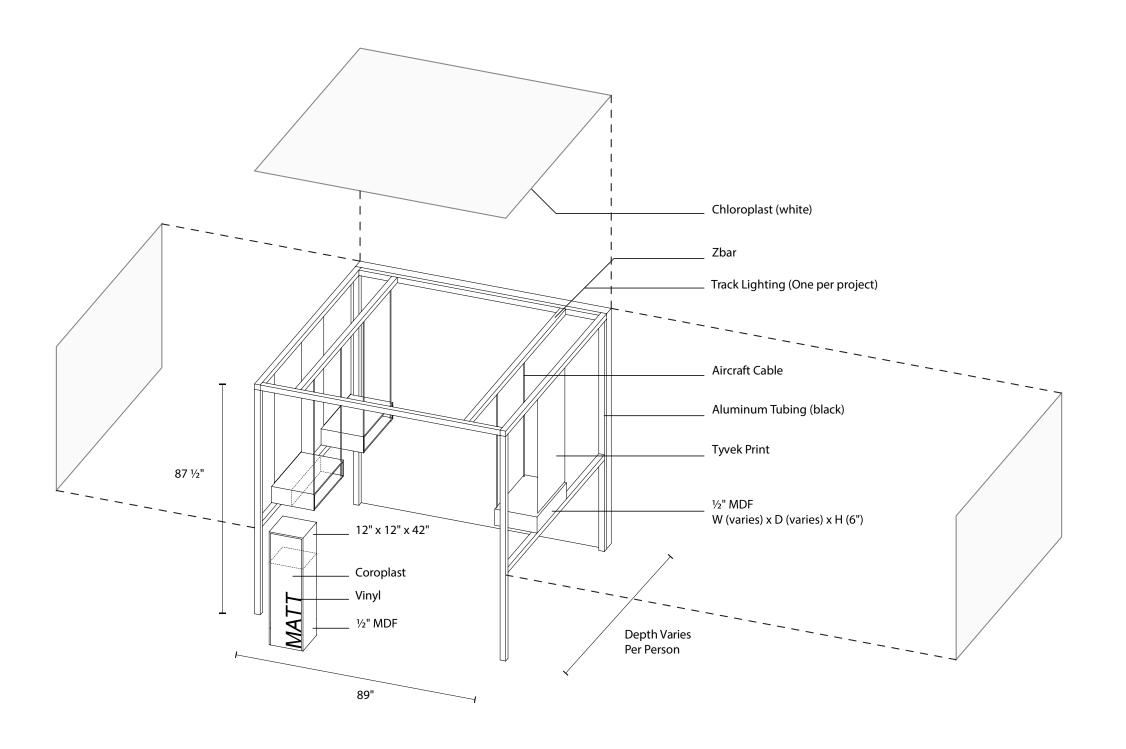


origin booth layout





origin booth assembly



origin booth design

project boards will be comprised of 2D and 3D images and artifacts

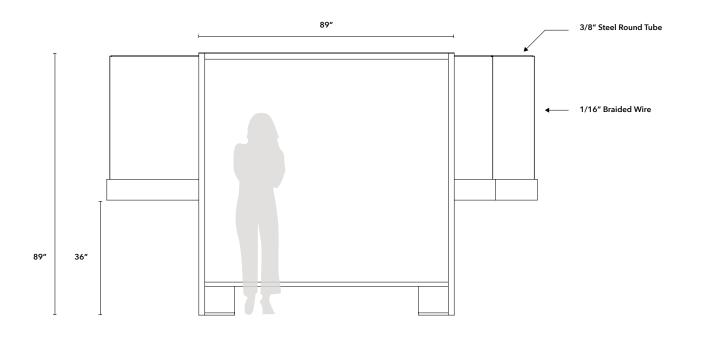
coroplast


aluminum frame

each graduating student shall have their own individual identification pedestal_ business cards and resumes will be

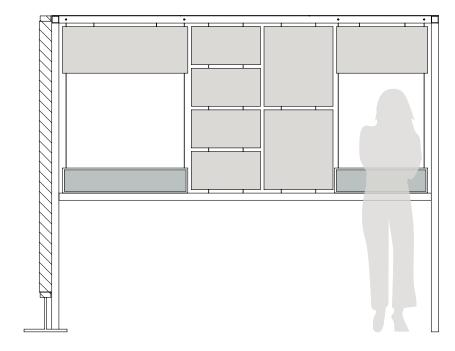
each graduates name will be displayed

flouting pedestals will have the model displayed on the top surface and related artifacts and mock ups on the bottom shelf to show the evolution process of each project origin booth design



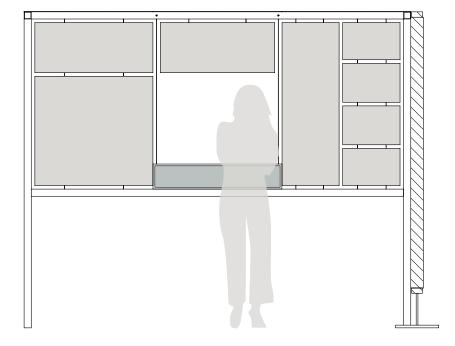


origin



Grayed out boxes are placeholders for 2D/3D work that complements each project, for example renders, drawnigs, diagrams, etc.

Blue boxes are placeholders for 3D work that can't be hung, for example small sketch models and things of that nature. The pedastool depth is 7" and lit from within.



The pedastool size determines how big the boards are in both WxH. The layout, can be altered pretty much however see fit. There is an inch offset between each board and the outer aluminum bars.

The boards are mounted on foam core, or possibly gator board. The boards more or less have to be rigid. Steel wire runs in between each board and screws vin to both the top and bottom aluminum bar for stability. However the one that sits directly above the model is attached by just the top aluminum bar. Which is why that board may need to be more rigid than foam core.

origin making process








origin final exhibit







final exhibit



origin

final exhibit



origin



WHAT MAKES JEEP WRANGLER OFF-ROADING COMMUNITY STRONGER?

Enthusiasm for Freedom

Explore the Limitless

Discovering New World









WRANGLAND is an event where you can outfit your Jeep Wrangler with the latest, coolest, most cutting edge accessories, to get you out and off-roading, wherever your adventure leads.

wrangland concept



wrangland concept




igland I concep

wrangland design concept



Core design language came from the suspension that dynamically bends while they climb rocky off roads.



wrangland circulation

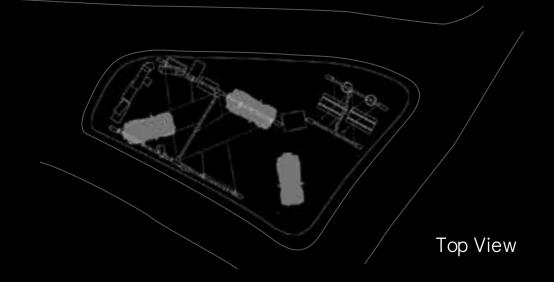


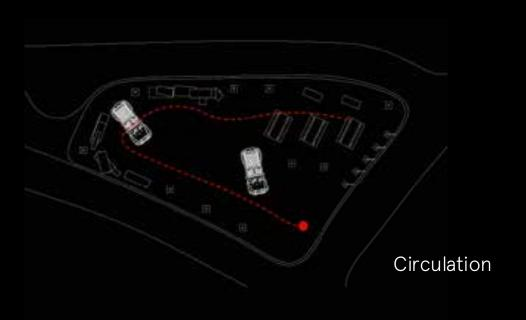













wrangland physical model





















brand experience

ICING POP-UP EVENT

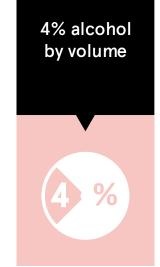
iCing GRAPEFRUIT SPARKLING RICE BREW


A Saké - Infused beer by Kook Soon Dang Brewery from South Korea














g design into

Design Intent



Globalization of Korean cocktail iCing and to inform more people about iCing: Introducing iCing at Manhattan cocktail event, where many people are interested in drinks such as cocktails, will get more attention.

site research

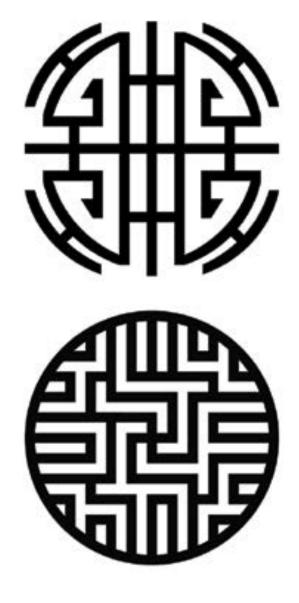


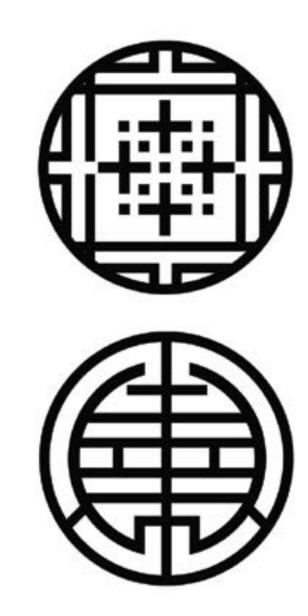




Founded in 2009, the Manhattan Cocktail Classic is part festival, part fête, part conference and part cocktail party. The annual celebration offers a myriad of events spread across five days and four boroughs, and a trade conference to boot.

The Manhattan Cocktail Classsic will located in New York Public Library. This pop-up store should visible to people who attends MCC.










iCing event layout








physical model



Tree shapes from the logo of iCing creates comfortable public area.

physical model



People can easily grab iCing from the container that filled with ice.

iCing physical model





THANK YOU!

I'm Hayley Chung.

I want to contribute my abilities as a part of the scene where the city that makes people a priority and people create a beautiful city.

Thank you for your consideration, and I hope to continue the conversation in person soon.

Hayley (Hyun Seon) Chung